





This presentation and related comments contain forward-looking statements. Such statements are subject to many uncertainties and risks, as various factors of which several are beyond Columbus A/S' control, may cause that the actual development and results differ materially from the expectations.



Introducing today's presenters



Thomas Honoré, CEO



Hans Henrik Thrane, CFO



Today's presentation





Highlights Q1 2018

Revenue

51% growth

amounting to DKK 469m

EBITDA*

75% growth

amounting to DKK 51m

Integration of

iStone

according to plan

Columbus Software

38% growth

amounting to DKK 27m

Result before tax

92% growth

amounting to DKK 32m

Acquisitions

iStone


HiGH Software



Income Statement Q1 2018

Income statement (mDKK)	Q1 2018	Q1 2017	Δ%
Columbus Software	26.6	19.2	38%
External Software	65.7	60.0	10%
Service	369.6	225.1	64%
Other	7.5	5.8	30%
Net Sales	469.4	310.1	51%
External project costs	-91.7	-60.4	52%
Gross profit	377.7	249.7	51%
Staff expenses and remuneration	-274.7	-178.6	54%
Other external costs	-51.5	-41.6	24%
EBITDA before share-based payment	51.5	29.5	75%
Share-based payment	-0.8	-0.6	40%
EBITDA	50.6	28.9	75%
Depreciation/amortization	-28.3	-9.8	189%
Net Financial Income	9.8	-2.4	-514%
Net result before tax	32.1	16.7	92%

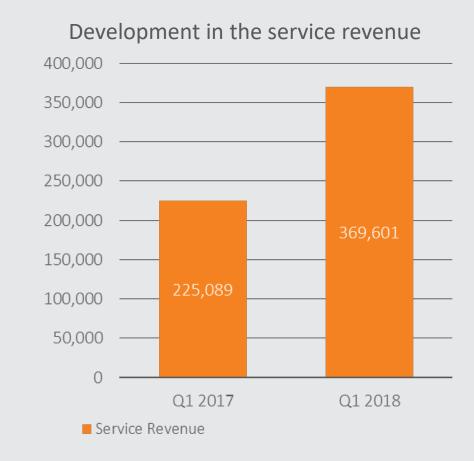


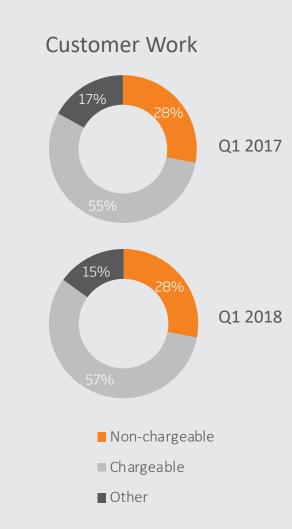




Growth in the services business

- Service revenue grew by 64% to DKK 370m
 - Acquisition of istone
 - High activity in the services business
- Increase in chargeable hours (55% to 57%)
 - General progress in our services business
 - Acquisition of iStone

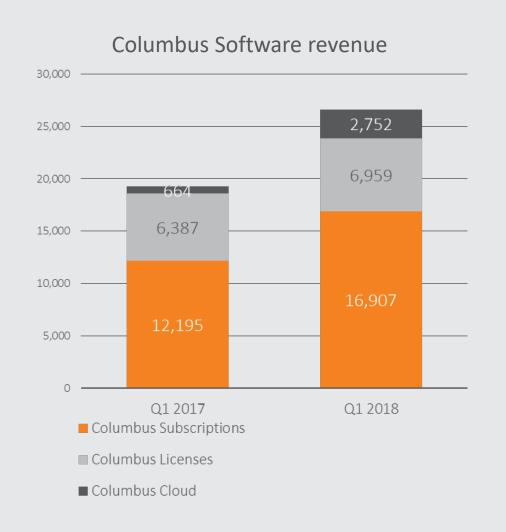






Growth in Columbus Software sales

- Total revenue from sale of Columbus Software increased by 38%, amounting to DKK 27m
 - Subscriptions grew by 39%
 - License sales grew by 9%
- Cloud sales increased by 315% to DKK 2.8m





Growth in Recurring Revenue

- Recurring revenue increased by 29%
- Recurring revenue constitutes 21% of total revenue
- Columbus Care contracts grew by 52%
- Total Cloud revenue grew by 234%









Western Europe

Net Revenue

+120% (DKK 321m)

Service

Revenue

+135% (DKK 280m)

Columbus
Software Revenue

+13% (DKK 8m)

EBITDA

+70% (DKK 31m)

Western Europe				
mDKK	Q1 2018	Q1 2017	Δ	Δ%
	Q1 2010	Q1 2017		270
Columbus Software	7.8	6.9	0.9	13%
External software	28.2	17.4	10.7	61%
Service revenue	279.7	119.1	160.6	135%
Other	5.7	2.6	3.0	114%
Total net revenue	321.4	146.1	175.3	120%
EBITDA	20.0	10.1	12.7	700/
EDITUA	30.8	18.1	12.7	70%
Recurring revenue of total revenue	15%	22%	-7%	-30%



Eastern Europe

Net Revenue

-17% (DKK 30m)

Columbus
Software Revenue

-50% (DKK 1m)

Service Revenue

-8% (DKK 24m)

EBITDA

-22% (DKK 3m)

Eastern Europe				
mDKK	Q1 2018	Q1 2017	Δ	Δ%
Columbus Software	0.6	1.2	-0.6	-50%
External software	5.0	8.7	-3.7	-43%
Service revenue	23.7	25.7	-2.0	-8%
Other	0.6	0.4	0.2	51%
Total net revenue	29.9	35.9	-6.0	-17%
EBITDA	3.3	4.3	-1.0	-22%
Recurring revenue of total revenue	17%	19%	-2%	-13%



Northern America

Net Revenue

-26% (DKK 87m)

Columbus Software Revenue

+31% (DKK 2m)

Service

Revenue

-33% (DKK 54m)

EBITDA

+78% (DKK 7m)

North America mDKK	Q1 2018	Q1 2017	Δ	Δ%
	·			
Columbus Software	1.9	1.4	0.4	31%
External software	30.6	33.9	-3.4	-10%
Service revenue	53.5	79.5	-26.0	-33%
Other	1.2	2.7	-1.5	-57%
Total net revenue	87.1	117.6	-30.5	-26%
EBITDA	7.0	3.9	3.1	78%
Recurring revenue of total revenue	32%	25%	7%	27%



Columbus Software ISV

Columbus
Software Revenue

+109% (DKK 42m)

Columbus software Subscriptions

+62% (DKK 16m)

Columbus Software Licens

+16% (DKK 6m)

EBITDA

+85% (DKK 18m)

Columbus Software				
mDKK	Q1 2018	Q1 2017	Δ	Δ%
Columbus Software licenses	5.6	4.9	0.8	16%
Columbus Software subscriptions	16.2	10.0	6.2	62%
Columbus Cloud	2.3	0.7	1.7	249%
External software	3.3	0.0	3.3	100%
Service revenue	14.3	4.2	10.1	241%
Other	0.2	0.3	-0.1	-31%
Total net revenue	41.9	20.0	21.9	109%
EBITDA	17.9	9.7	8.3	85%
Recurring revenue of total revenue	53%	58%	-4%	-7%



Status on the iStone acquisition

Stronger Together integration program progress as planned:

- Integration program overall
- Growth and Efficiency business synergies
- Revenue and EBITDA according to plan
- Confirmation of cultural fit and common values



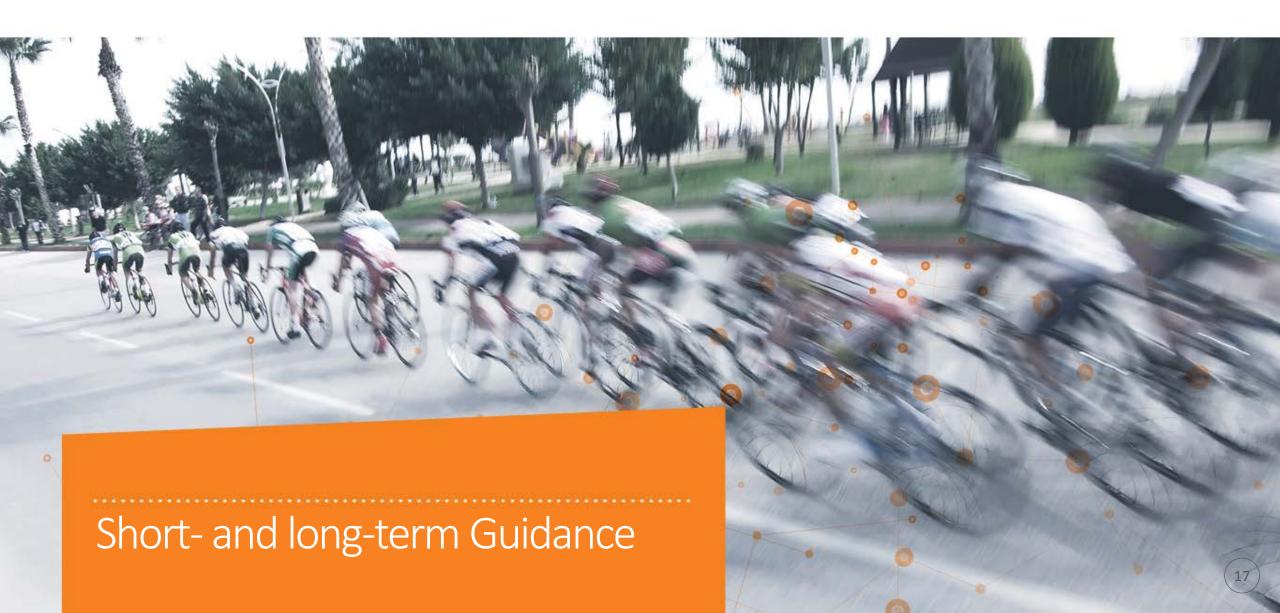
Business Growth synergies:

- Sell more Columbus Software & Columbus Care to Dynamics customers
- Expand commerce to Columbus markets
- Expand M3 business globally

Business Efficiency synergies:

- Leverage Columbus GDC setup
- Headquarter simplification & shared services
- Synchronize methods and tools (PE)







Financial guidance for 2018

Revenue, in the range of

DKK 2bn


EBITDA*, in the range of

DKK 200m

Software revenue, in the range of DKK 90m

Dividend 10% dividend

on nominal share capital





Long-term guidance for 2020

Revenue

3-5% growth

average per year organically

Recurring revenue

25%

of total revenue in 2020

EBITDA*

11%

EBITDA margin

Dividend

10% pay-out

of nominal value each year



Long-term guidance







Upcoming events

- Small & Midcap seminar
 - 25 April, 2018 at ABG Sundal Collier
- Interim Report H1 2018
 - -23 August, 2018
- Interim Management Statement Q3 2018
 - 7 November, 2018

