

Columbus A/S' financial reports, whether in the form of annual report or interim report filed with the Danish Business Authority and/or announced via the company's website and/or Nasdaq Copenhagen, as well as any presentations based on such financial reports, and any other written information released, or oral statements made, to the public based on this report or in the future on behalf of Columbus A/S may contain forward looking statements. Such statements are subject to many uncertainties and risks, as various factors of which several are beyond Columbus A/S' control, may cause that the actual development and results differ materially from the expectations.

Introducing today's presenters



Søren Krogh Knudsen, CEO & President



Nicole Bluhme, Head of Global Finance Operations

Agenda

- Highlights of Q1 2022
- Financial review of Q1 2022
- Outlook 2022 & long-term financial ambitions
- Questions



Milestones & Financial highlights of Q1 2022

Strategic milestones:

- Divestment of Russia
- Growth in strategic business areas
- The war for talents continues
- Strengthening our One Columbus culture
- Focus on building sustainability solutions

Revenue

7% organic growth amounting to DKK 393m

7% increase

Service Revenue

amounting to DKK 343m

EBITDA

23% decline

amounting to DKK 30m

EBITDA margin

7.5%

10% in Q1 2022

Efficiency

62%

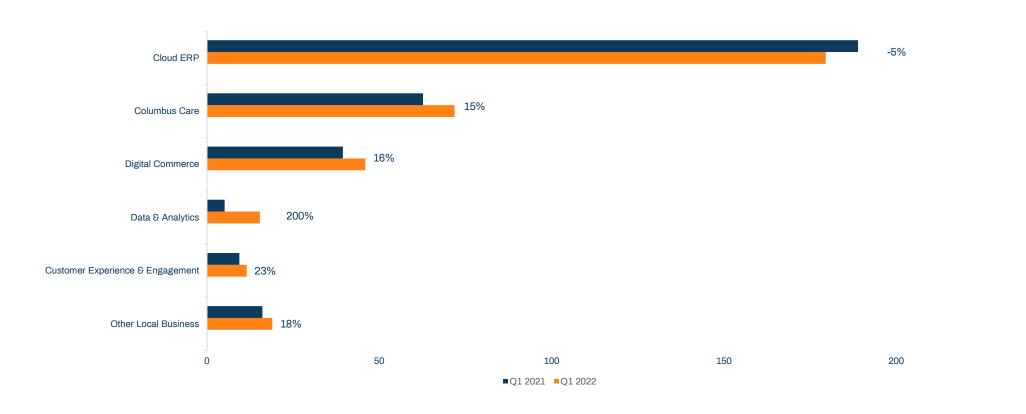
59% in Q4 2021

Income Statement

Income statement (mDKK)	Q1 2022	Q1 2021	Δ%
Sale of services	343	322	7%
Sale of products	50	45	11%
Net Sales	393	367	7%
External project costs	-62	-55	-13%
Gross profit	331	312	6%
Staff expenses and remuneration	-269	-247	-9%
Other external costs	-32	-27	-19%
Other operating income/costs	0	0	-100%
EBITDA before share-based payment	30	38	-22%
Share-based payment	0	0	-5%
EBITDA	30	38	-23%
Depreciation/amortization	-14	-12	-17%
Financial Income	4	7	-49%
Financial Expenses	-2	-2	-16%
Profit before tax	17	32	-45%
Тах	-4	-2	-70%
Profit after tax from continuing operations	13	30	-55%
Profit after tax from discontinued operations	-25	736	-103%
Profit after tax for the period	-12	766	-102%

Growth in the Service Business

Service revenue split on Business Lines DKKm



Service revenue 2022:

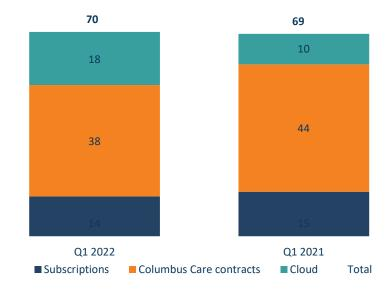
• 7% growth to DKK 343m

250

Increase in Recurring Revenue

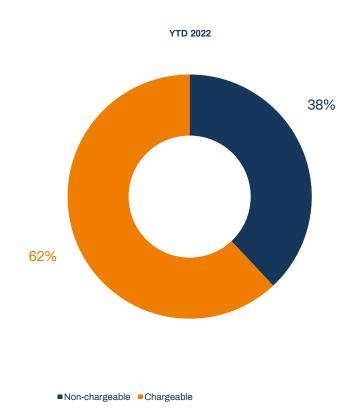
- Recurring revenue increased by 1% to DKK 70m
- Constitutes 18% of total revenue. (Q1 2021: 19%)
- Cloud 75% growth
- Columbus Care 13% decline
- Subscriptions 10% decline

Development in recurring revenue DKKm



Efficiency

- New efficiency KPI
- Efficiency 62% Q1 2022
- Up from 59% in Q4 2021



Market Units

Q1 2022

Market Units

(mDKK)	Q1 2022	Q1 2021	Δ	Δ%
Sweden	152.9	139.3	13.6	10%
Denmark	81.1	80.7	0.5	1%
Norway	76.5	67.9	8.6	13%
UK	51.0	48.1	2.9	6%
US	22.8	21.8	1.0	5%
Other	7.3	7.7	-0.5	-6%
GDC	1.2	1.1	0.0	3%
Total Revenue	393	367	26	7.2%

EBITDA (mDKK)	Q1 2022	Q1 2021	Δ	Δ%
Sweden	7.5	12.2	-4.7	-39%
Denmark	4.0	7.9	-3.9	-49%
Norway	8.8	7.2	1.6	22%
UK	1.9	7.7	-5.8	-75%
US	-0.8	-4.4	3.6	81%
Other	0.9	3.1	-2.3	-72%
GDC	7.0	4.3	2.7	63%
Total EBITDA	30	38	-9	-22.6%

Outlook

Guidance for 2022

- Revenue expected to be in the range of DKK 1,525m and DKK 1,625m
 - Organic growth of 8% to 15%
- EBITDA expected to be in the range of DKK 120m and DKK 145m
 - An increase of 34% to 62%

DKKm	Revenue	EBITDA
2022 Outlook	1,525 - 1,625	120 - 145
Implied growth to 2021	8% - 15%	34% - 62%
Implied EBITDA margin		7.4% - 9.5%





Questions?

Investor contact

- Hans Henrik Thrane, Corporate CFO, <u>HHT@columbusglobal.com</u>, +45 7020 5000
- Tine Rasmussen, Communications Director <u>tra@columbusglobal.com</u>, +45 2969 0677

