

Webcast, 18 March 2016 at 13:00 CET

Annual Report 2015 Launching Columbus 20**20**

Columbus®
Once you know how...



This presentation and related comments contain forward-looking statements. Such statements are subject to many uncertainties and risks, as various factors of which several are beyond Columbus A/S' control, may cause that the actual development and results differ materially from the expectations

INTRODUCING TODAY'S PRESENTERS





Thomas Honoré, CEO



Hans Henrik Thrane, CFO



AGENDA

- > Highlights 2015
- Income statement
- Columbus 15 strategy
- Geographical & business segments
- Columbus 2020 strategy
- Short-term and long-term targets
- Questions



HIGHLIGHTS 2015



Revenue

28% growth

amounting to DKK 1,123m

EBITDA*

29% growth

amounting to DKK 105.2m

Net Result after taxes

24%

increased to DKK 65.3m

Columbus Software 57% growth

in revenue

Consultancy Revenue

20% growth

Customer work

55%

chargeable work

Industry Solutions

78%

of total revenue

Global Delivery Center

17%

increase in customer deliveries

Acquisitions
InterDyn BMI
MW data
MW Solutions
Sherwood Systems

^{*} EBITDA before share-based payment



AGENDA

- Highlights 2015
- > Income statement
- Columbus 15 strategy
- Geographical & business segments
- Columbus 2020 strategy
- Short-term and long-term targets
- Questions



INCOME STATEMENT 2015



Income statement (mDKK)	2015	2014	Δ%
Consultancy	716	597	20%
Columbus Software	97	62	56%
External Software	292	198	47%
Other	19	21	-10%
Net Sales	1123	878	28%
External project cost	-275	-204	34%
Gross Profit	848	674	26%
Staff Cost (ex. warrants)	-607	-477	27%
Other External Costs	-137	-116	18%
EBITDA (before warrants)	105	82	29%
Warrants	-1	-3	-53%
EBITDA	104	79	32%
Depreciation and amortization	-29	-26	12%
Net Financial income	9	6	47%
Tax	-18	-6	201%
Netresult	65	53	24%



AGENDA

- Highlights 2015
- Income statement
- Columbus 15 strategy
- Geographical & business segments
- Columbus 2020 strategy
- Short-term and long-term targets
- Questions



UPDATE ON COLUMBUS 15



Columbus 15®

Extend Industry Leadership

Sell More Own Software

Global Delivery Model

Improve Service Profit

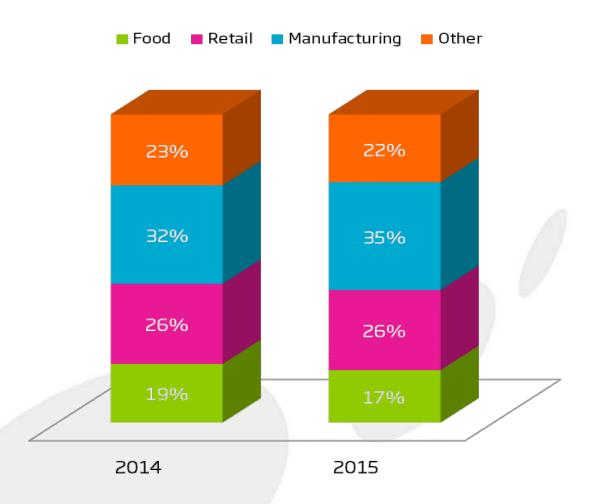
Geographic Focus

EXTEND INDUSTRY LEADERSHIP



78% of revenue from Industry Solutions

- 78% of total revenue from the focus industries food, retail and manufacturing
- Manufacturing still our leading industry with 35% of the total revenue
- Development in line with expectations and above the target of 75%

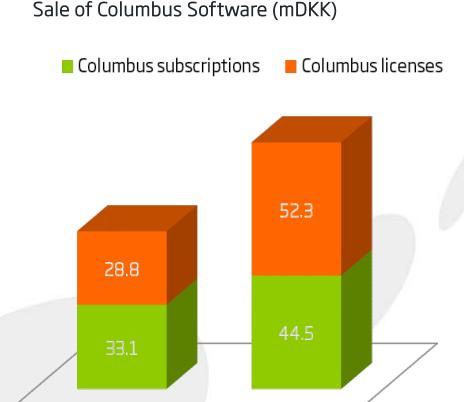


COLUMBUS SOFTWARE



Record growth in Columbus' software business

- Total revenue from sale of Columbus Software increased by 57%, amounting to DKK 96.8m
- Best selling solutions:
 - Columbus Advanced Discrete Manufacturing (ADM) suite
 - Columbus Mobility Solutions
 - Columbus RapidValue
- Sale of Columbus licenses grew by 82%



2015

2014

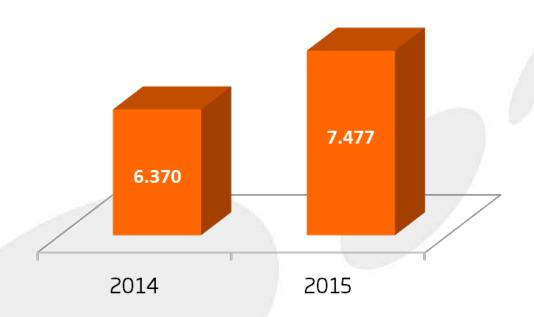
GLOBAL DELIVERY CENTER



Increased capacity and productivity in Columbus' Global Delivery Center

- 17% increase in Global Delivery Days
- 7,477 days of customer work
- The centre employs 101 consultants
- In line with expectations

■ Days of customer work from GDC

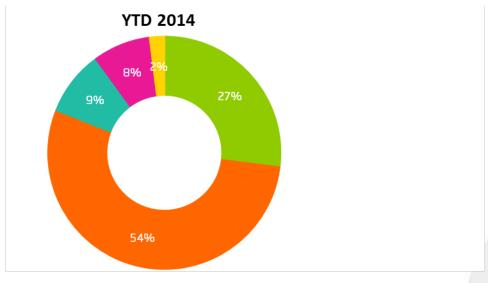


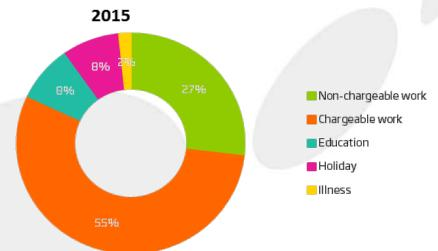
IMPROVE SERVICES PROFIT



Growth in services revenue

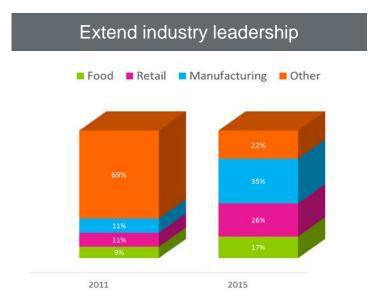
- 20% revenue growth in consulting revenue, mainly due to acquisitions and growth in Columbus Software sales
- Chargeable work increased from 54% to 55%
- The average number of consultants increased by 19%



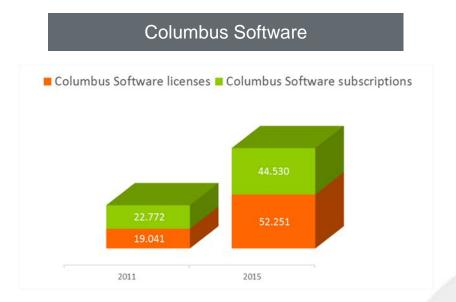


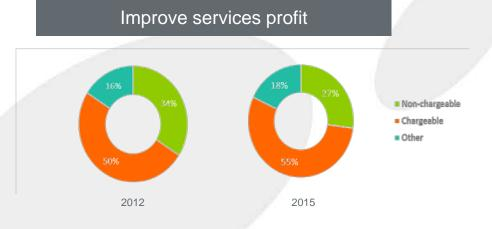
SEALING COLUMBUS 15













AGENDA

- Highlights 2015
- Income statement
- Columbus 15 strategy
- Geographical & business segments
- Columbus 2020 strategy
- Short-term and long-term targets
- Questions



WESTERN EUROPE

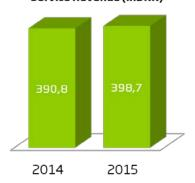


Overview

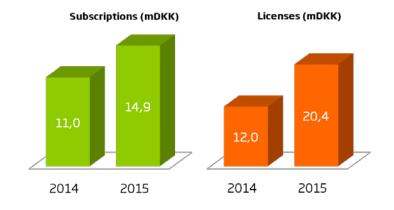
m DKK	2015	2014	Δ	Δ%
Net Sales	551,9	532,5	19,4	4%
EBITDA	56,9	52,8	4,1	8%

Consultancy

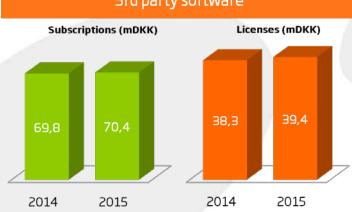
Service Revenue (mDKK)



Columbus Software



3rd party software



EASTERN EUROPE

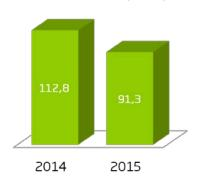


Overview

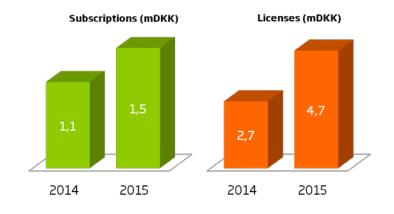
mDKK	2015	2014	Δ	Δ%
Net Sales	139,8	161,3	-21,5	-13%
EBITDA	11,7	16,3	-4,6	-28%

Consultancy

Service Revenue (mDKK)



Columbus Software



3rd party software



NORTHERN AMERICA

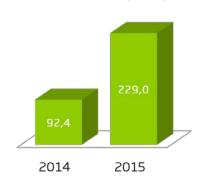


Overview

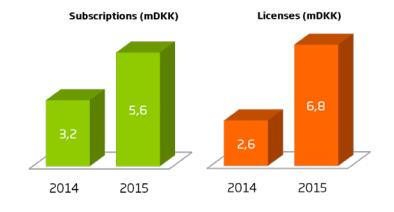
mDKK	2015	2014	Δ	Δ%
Net Sales	391,7	149,6	242,2	162%
EBITDA	13,6	1,4	12,2	847%

Consultancy

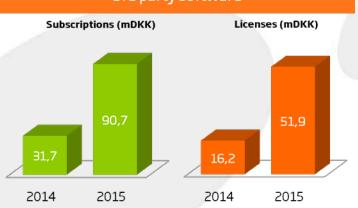
Service Revenue (mDKK)



Columbus Software



3rd party software



COLUMBUS SOFTWARE (ISV)

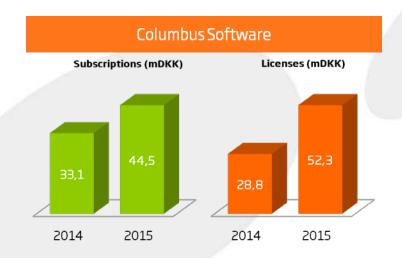


Increased earnings in Columbus' software business

- Revenue in our Software ISV business grew by 33%
 - 57% increase in sale of Columbus Software
 - 82% increase in Columbus licenses.
 - 35% increase in subscriptions
- EBITDA increased by 42%

Overview

m DKK	2015	2014	Δ	Δ%
Net Sales	92,8	69,9	22,9	33%
EBITDA	49,0	34,5	14,6	42%





AGENDA

- Highlights 2015
- Income statement
- Columbus 15 strategy
- Geographical & business segments
- Columbus 2020 strategy
- Short-term and long-term targets
- Questions



COLUMBUS2020 TOWARDS GROWTH



Columbus 2020

FINANCIAL VALUE DRIVERS



High productivity in the services business



High earnings potential in the services business by continuing to optimize deliveries, minimize risk and control costs

2 Scaling of own software sales



High margin on sales of own software which opens opportunities for additional sales and creates value for customers

Recurring service revenue and cloud revenue



Support agreements and cloud revenue are recurring revenue, which also establish long and strong customer relationships

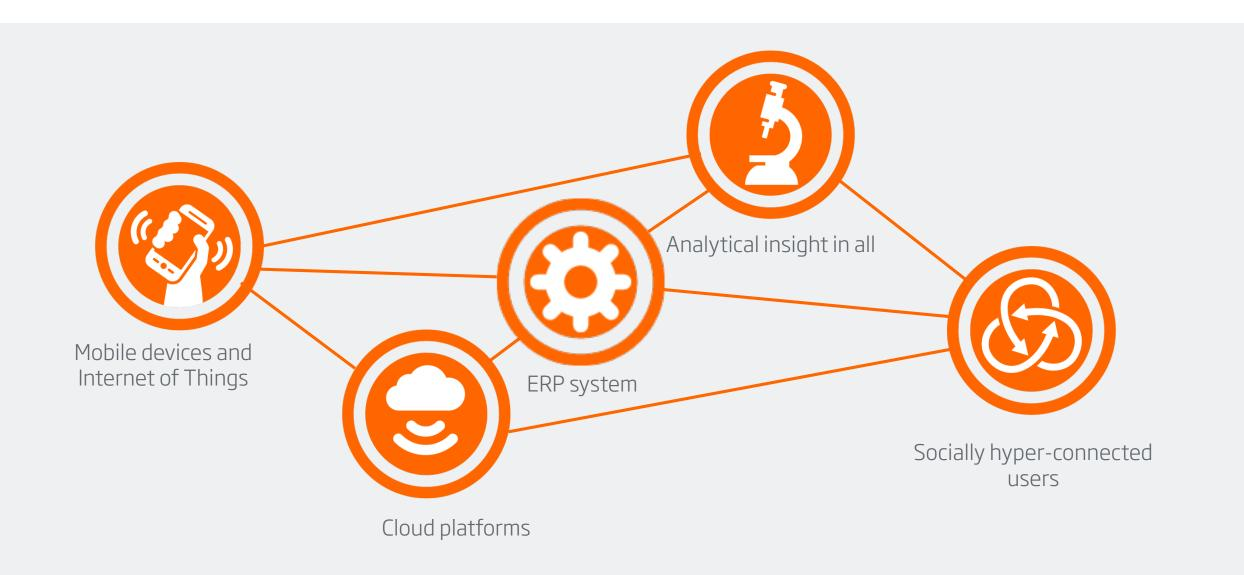
MEGA TRENDS ARE ACCELERATING CHANGE



- Global trends drive spending in digital business solutions
- More complex business processes
- Need for improved customer experiences to create better customer relations
- Compliance management and risk management are becoming major obligations
- High demands to excel in change management
- Mergers, acquisitions and selling businesses increase
- demand for secure, sustainable and transparent operations
- Urge to improve efficiency and manage cost

ERP THE CORNERSTONE IN DIGITAL TRANSFORMATION





COLUMBUS 5-YEAR STRATEGY





CUSTOMER SUCCESS





Customer Success;

Taking care of our customers for life

"We strive to keep our customers for life by providing the best customer experience and high quality when engaging with Columbus"

DIGITAL LEADERSHIP





Digital Leadership;

Accelerate business innovation

"We help our customers accelerate business innovation by maximizing the value realization of ERP and by leading them in the digital business transformation".

OUR PEOPLE





Our People;

Attract, develop & retain the best people

"We provide challenging career opportunities, attractive working conditions and professional and personal development for Our People".

PROCESS EXCELLENCE





Process Excellence;

Quality in everything we do

"We strive to improve operations and best practices in order to achieve global sales excellence and deliver high quality services to our customers".

COLUMBUS 5-YEAR STRATEGY







AGENDA

- Highlights 2015
- Income statement
- Columbus 15 strategy
- Geographical & business segments
- Columbus2020 strategy
- Short-term and long-term targets
- Questions



FINANCIAL GUIDANCE FOR 2016



Revenue, in the range of DKK 1.2bn

EBITDA*, in the range of DKK 120m

Service EBITDA, in the range of DKK 80m

Software revenue, in the range of DKK 105m

Dividend
10% dividend
on nominal share capital

^{*} EBITDA before share-based payment

LONG-TERM GUIDANCE FOR 2018



Revenue

10% growth

average per year

Recurring revenue

30%

Of total revenue in 2019

EBITDA

10%

EBITDA margin per year

Dividend

10% pay-out

of nominal value each year

MEET COLUMBUS AT



Columbus Capital Markets Day

- Date: Tuesday, April 5
- Time: 9:00 11.00 am CET
- Where: ABG Sundal Collier, Copenhagen
- Register to Rind Danielsson at <u>rind.danielsson@abgsc.dk</u>

We look forward to welcoming you



QUESTIONS

Columbus® Once you know how...